

Australian Institute of Mine Surveyors Etd

AUSTRALIANAUSTRALIANAUSTRALJANAUSTRALIANAUSTRALIANAUSTRALIANAUSTRALIAN INSTITUTE OFINSTITUTE OFINSTITUTE OFINSTITUTE OFINSTITUTE OFINSTITUTE OF MINE SURVEYORSMINE SURVEYORSMINE SURVEYORSMINE SURVEYORSMINE SURVEYORSMINE SURVEYORS



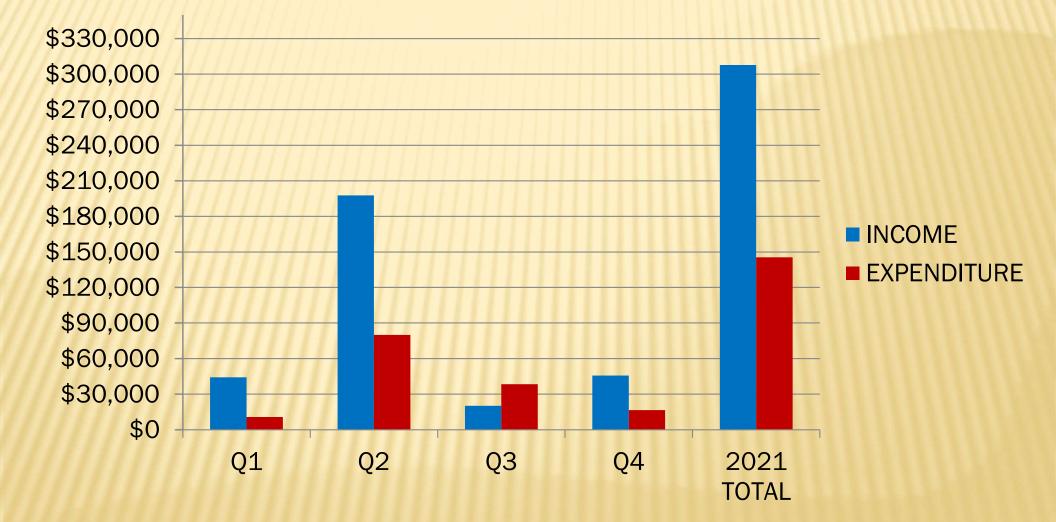


AGENDA

- × 2021 Income & Expenses
- × 2021 Highlight Summary
- × 2022 Income (Detail 31st October)
- × 2022 Expenditure (Detail 31st October)
- × 2022 Summary

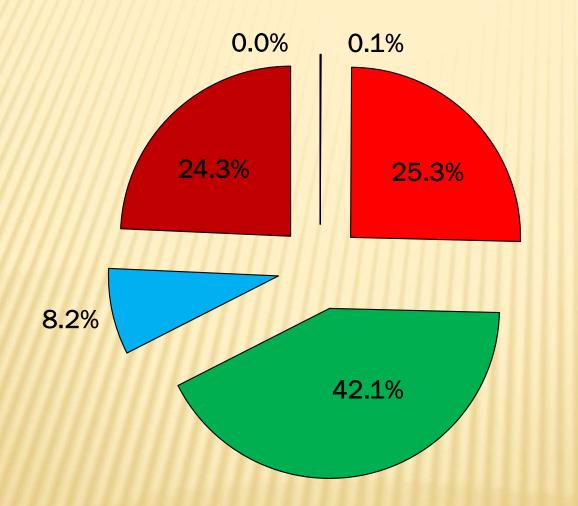


INCOME & EXPENDITURE 2021



2021 Surplus = $\frac{162,194}{162,194}$

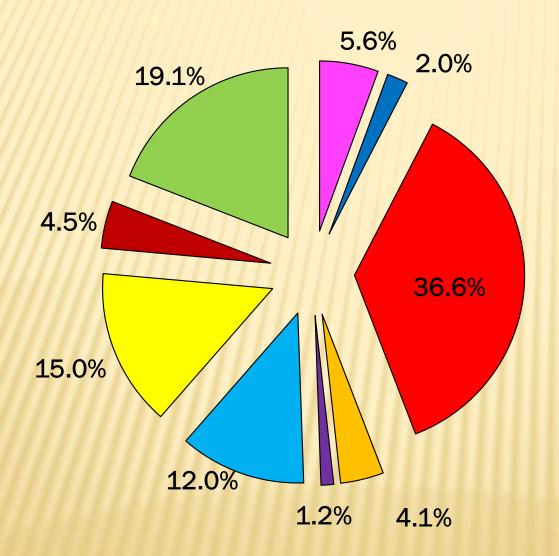
2021 INCOME



OTHER
INTEREST
CONFERENCE SALES
SPONSORSHIP
SEMINARS QLD / NSW / WA
MEMBERSHIP

<u>Highlight</u> \$129,500 Sponsorship Income

2021 EXPENDITURE



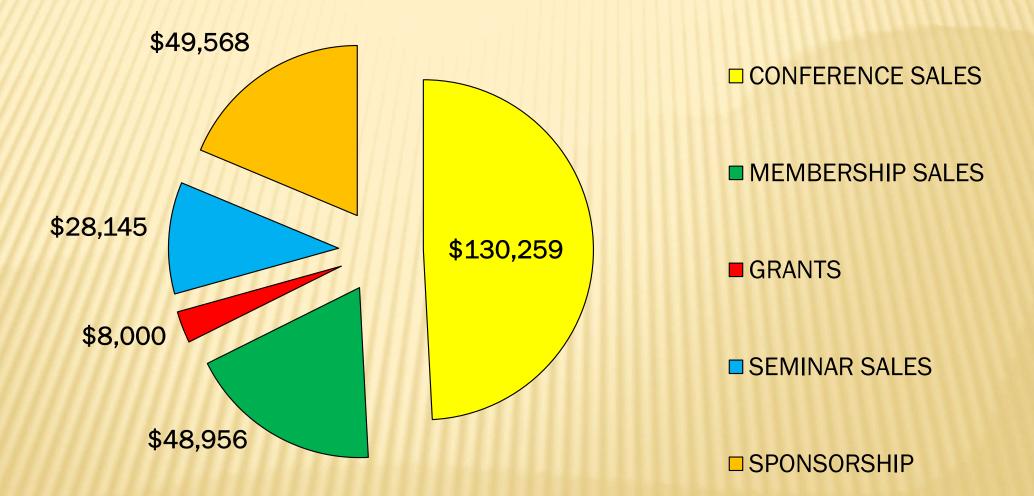
□ ANNUAL FEES/ACCOUNTING **BOARD** ■ CONFERENCE □ FEES (BANK/PAYPAL/XERO) **■ INSURANCE** ■ REIMBURSE / REFUNDS □ SEMINAR QLD / NSW / WA ■ SPONSORSHIP □ WEBSITE AIMS / CPD / ISM

2021 SUMMARY

- Reports audited by Gowing & Co (Muswellbrook)
- Successfully submitted to ASIC
- Total surplus for the year = <u>\$162,194</u>

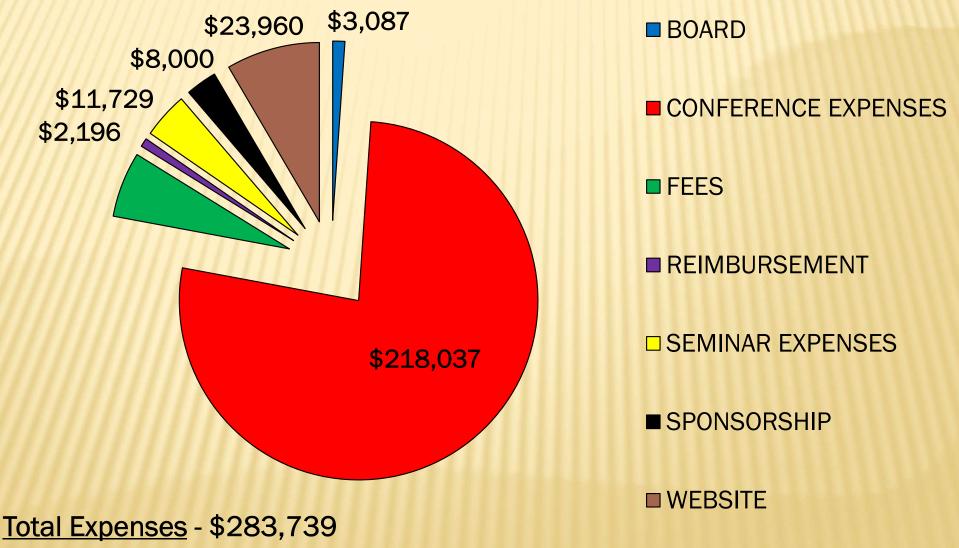


2022 INCOME (TO 31ST OCTOBER)



<u>Total Income</u> - \$265,441 <u>Grant</u> - \$8,000 (Gold Coast Tourism)

2022 EXPENDITURE (TO 31ST OCTOBER)



Expenses includes \$48,000 deposit for 2023 National conference

2022 SUMMARY

- × \$300,000 cash in bank (1 Nov 2022)
- × First Deposit of \$48,000 paid to Hyatt Sydney
- × YTD loss \$16,586 (driven by prepayment for Sydney)
- × Profit of \$85,400 for Gold Coast Conference driven by
 - × \$128,300 in sponsorship
 - × \$32,400 in non-member sales
 - × \$8,000 tourism grant
- × All Seminars break even or better
- × Strategy session completed following GC conference
- Financial position enables us to look at future conference locations

